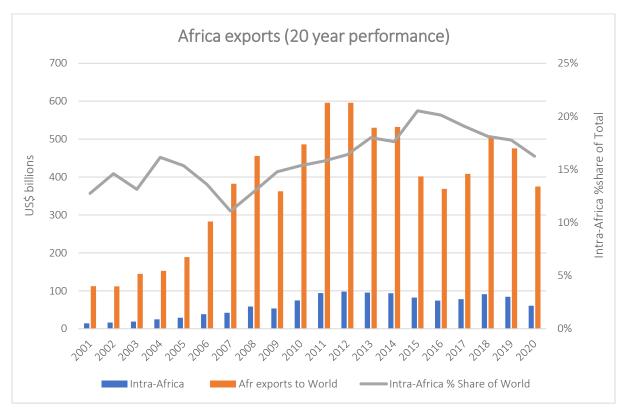


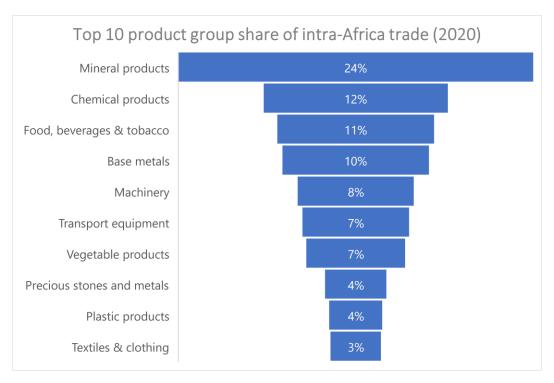
State of Intra-Africa Trade – 2020 update

- Over the review period 2001-2020, we have witnessed a consistent increase in intra-Africa trade which peaked to 21% in 2015 and averaging 18% annually since 2019. In 2020 intra-Africa trade was down to 16%.
- Latest available data reveals that in 2020, intra-Africa trade was just over USD 60 billion down from USD 84 billion a situation mainly attributed to disruptions in supply chains caused the Covid-19 pandemic.
- Mineral products account for the largest share by value accounting for 24% of total exports, however in terms of intra-Africa trade, this represents only 10% of total exports with 90% leaving the continent.
- Top 10 analysis of intra-Africa trade reveals that the bulk of products traded are mainly manufactured products with chemical products, processed foods, beverages, tobacco products, machinery, and transport equipment amongst the top products. Agricultural products as a group account for only 23%.
- Products with high intra-Africa trade include, plastics, chemical products, machinery, as well as ships and boats.
- Top performers amongst importers include Uganda, Tanzania, Nigeria, Kenya and Zimbabwe which have exhibited positive growth in terms of intra-Africa imports over the five-year review period 2016 2020. Top to importers account for 56% of total intra-Africa imports.
- Top performers amongst exporters include Nigeria; Egypt; Senegal; Zambia; Kenya; Morocco and Zimbabwe. Top 10 exporters account for 77% of total intra-Africa exports
- Note the importance of South Africa; Kenya; Nigeria; Namibia; Zambia and Zimbabwe as both top exporter and importers in the Africa market.

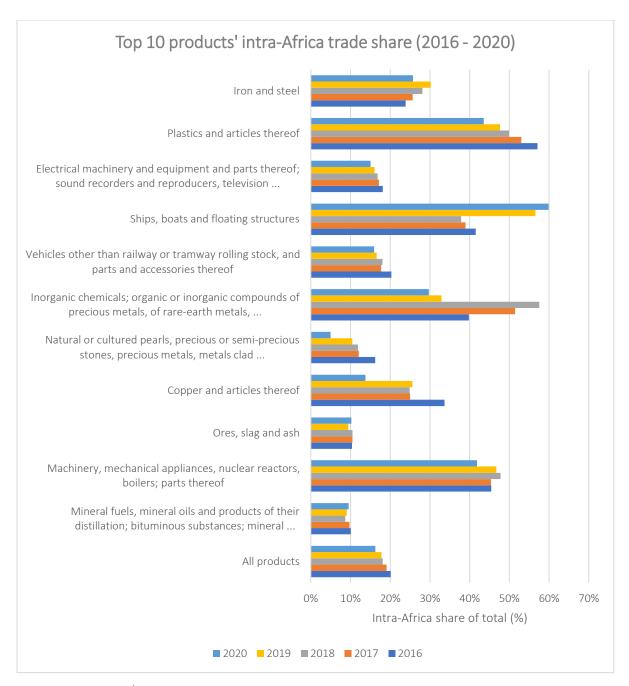
Charts



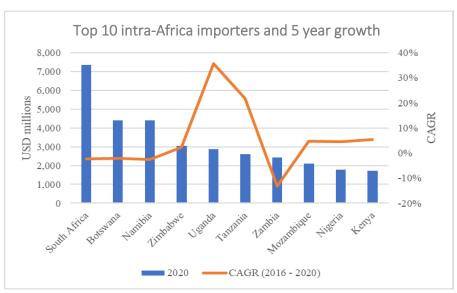
Source: UN ITC TradeMap

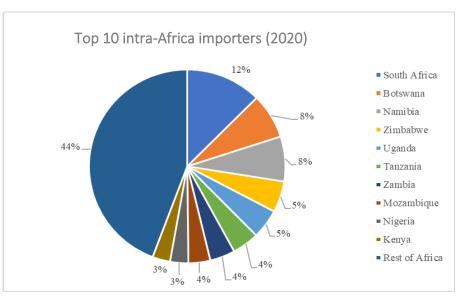


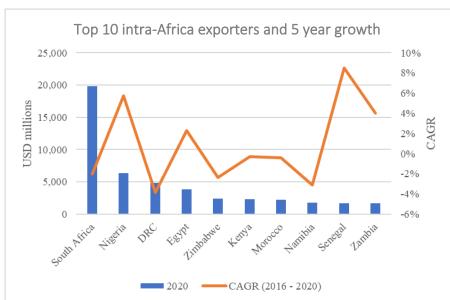
Source: UN ITC TradeMap

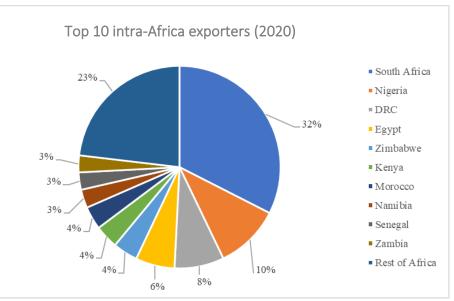


Source: UN ITC TradeMap









Source: UN ITC TradeMap